# T3C1H-003

Mechanical Friction Torque Limiter IEC Frame 90, B5 Flange



Designed for brief overloads.

Does not automatically disconnect.

NOT suitable for pulley output

# **Engagement/Disengagement**

Spring/None

## **Facing Type**

Low Coefficient

### Factory Torque Setting +/-10%

105 Pound Inches

#### Maximum RPM

1,750

#### Input Bore/Output Shaft

24mm [0.945 inches]

#### Finish

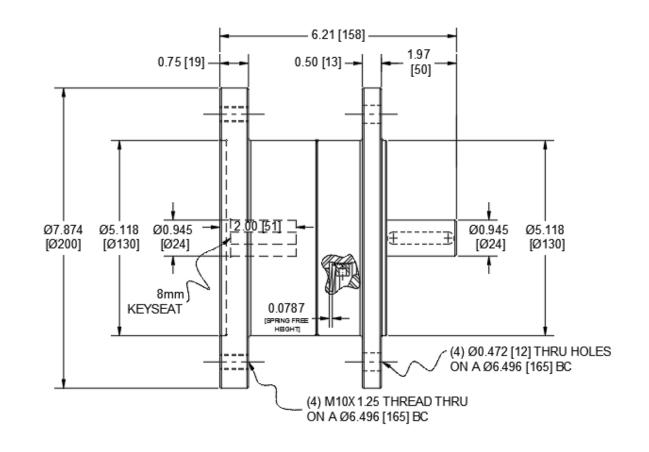
Aluminum

#### **Open or Enclosed Construction**

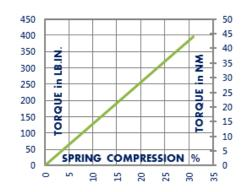
Enclosed

#### **Shipping Weight**

13 Pounds



# **TORQUE vs. SPRING PRESSURE**



#### **NEW vs. BURNISHED TORQUE**

The torque output setting of a friction torque limiter is set at the factory or in the field when new. (All torque settings are +/- 10%.) Repeated overload will burnish the friction surfaces and may increase the slip torque setting. The torque setting should be tested after prolonged or frequent overload and re-set if needed.

#### PRODUCT SELECTION

Torque capacity is only one factor to consider when making a product selection. Ensure that you will have the right product for the job by contacting our engineering department for application review and selection assistance.

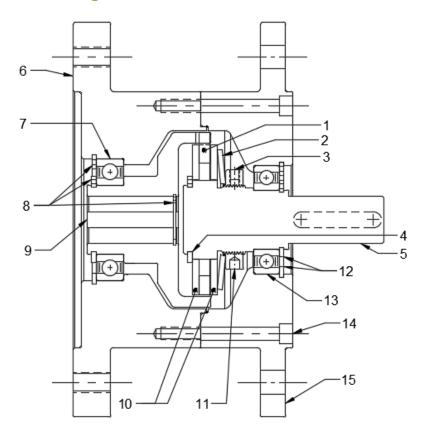


101 Cummings Drive Walton, KY 41094 USA 859-291-0849 machiii.com

engineering@machiii.com

# T3C1H-003

# Parts Diagram



REF#	DESCRIPTION & PARTS INCLUDED	QUANTITY	KIT NUMBER
	REPAIR KIT		T3C1H-003-RPRK
1	Friction Disc	1	
2	Disc Spring	1	
3	Nylon Point Set Screw	1	
	DRIVE HUB KIT		T3C1H-003-HUBK
4	Retainer Ring	1	
5	Drive Hub	1	
	SLEEVE KIT		T3C1H-003-SLVK
6	Adapter Female	1	
7	Bearing	1	
8	Retainer Ring	3	
9	Sleeve	1	
	DRIVE DISC KIT		T3C1H-003-DRDK
10	Drive Disc	2	
	FACING KIT		T3C1H-003-FCGK
1	Friction Disc	1	
3	Nylon Point Set Screw	1	
	NUT KIT		3000-NUTK
3	Nylon Point Set Screw	1	
11	Nut	1	
	ADAPTER KIT		T3C1H-003-ADPK
12	Retainer Ring	2	
13	Bearing	1	
14	Screw	6	
15	Adapter Male	1	

#### **PARTS KITS**

The *Repair Kit* contains common wear items for this product. Users are encouraged to stock one or more repair kits considering the number of units installed and the potential downtime if machinery on which the unit is installed is critical equipment. To obtain current pricing and lead time for parts kits, contact customer service.

orders@machiii.com

#### ADDITIONAL PRODUCT INFORMATION

For illustrated guides showing how Mach III products work, selection guidelines, product manuals, and installation and use recommendations:

https://machiii.com/resources/how-our-products-work

For information about how to order, return policy and warranty information:

https://machiii.com/resources/how-to-order



859-291-0849 machiii.com engineering@machiii.com