C2D2R-STH

Air Engaged Friction Clutch End of Shaft Bored, Pilot Mount



Minimum Sprocket Sizes

Chain Size	25	35	40
Minimum Teeth	32	22	17

Engagement/Disengagement

Air/Spring

```
Facing Type
```

High Coefficient

Torque @ 80 PSI – Dynamic

202 Pound Inches

Minimum Engagement Pressure

2.5 PSI

Maximum Operating Pressure

80 PSI

Maximum RPM

1,750

Bore Range with Standard Keyway

0.313 (7) to 0.500(12) Inches (mm)

Air Volum	ne New
-----------	--------

0.10	Cubic	Inches
0.10	Cabio	11101100

0.24 Cubic Inches

Finish

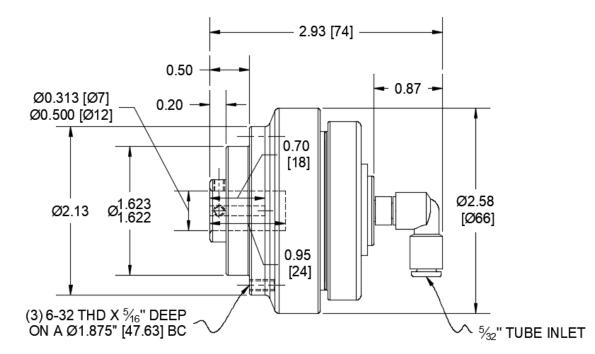
Aluminum

Open or Enclosed Construction

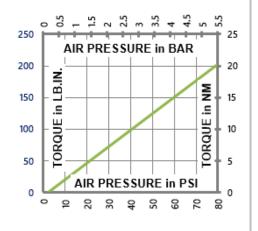
Open

Shipping Weight

1 Pounds



TORQUE vs. AIR PRESSURE N



NEW vs. BURNISHED TORQUE

The torque output of a new friction brake or clutch can be up to 40% less than the published torque rating. To achieve full design torque, a unit must be cycled under load to burnish the friction surfaces. The exact number of cycles varies by application.

When calculating required torque always use a safety factor of 1.5 to 2. It is not recommended to select a product for use at its maximum rated torque for continuous duty.

PRODUCT SELECTION

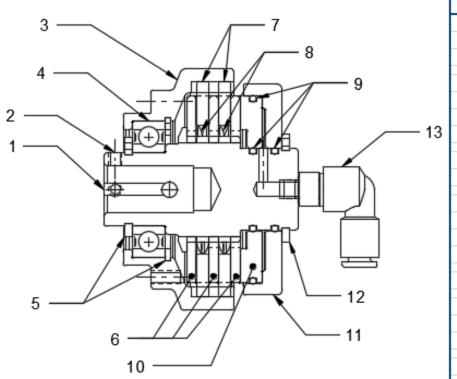
Torque capacity is only one factor to consider when making a product selection. Ensure that you will have the right product for the job by contacting our engineering department for application review and selection assistance.



1580 Lake Street Elmira, NY 14901 USA 859-291-0849 machiii.com

engineering@machiii.com

C2D2R-STH Parts Diagram



	REF#	DESCRIPTION & PARTS INCLUDED	QUANTITY	KIT NUMBER
		DRIVE HUB KIT		C2D2R-STH-HUBK
	1	Drive Hub	1	Specify Bore Size When Ordering
	2	Set Screw	2	
		SLEEVE KIT		C2A2R-STH-SLVK
	3	Sleeve	1	OLALIN-OLAN
	4	Bearing	1	
3	5	Retainer Ring	2	
		2		
		DRIVE DISC KIT		C2A2R-STH-DRDK
	6	Drive Disc	3	
		REPAIR KIT		C2D2R-STH-RPRK
	7	Friction Disc	2	
	8	Wave Spring	2	
	9	O-Ring	3	
	10	PISTON	1	C2D2R-STH-P004
		CYLINDER KIT		C2D2R-STH-CYLK
	11	Cylinder	1	CZDZR-STII-CTER
	12	Retainer Ring	1	
	12			
	13	ROTATING SEAL	1	RSEAL-035

PARTS KITS

The *Repair Kit* contains common wear items for this product. Users are encouraged to stock one or more repair kits considering the number of units installed and the potential downtime if machinery on which the unit is installed is critical equipment. To obtain current pricing and lead time for parts kits, contact customer service.

orders@machiii.com

ADDITIONAL PRODUCT INFORMATION

For illustrated guides showing how Mach III products work, selection guidelines, product manuals, and installation and use recommendations:

https://machiii.com/resources/how-our-products-work

For information about how to order, return policy and warranty information:

https://machiii.com/resources/how-to-order



859-291-0849 machiii.com engineering@machiii.com